

### **Your Presenters**



Melissa Carleton mcarleton@bricker.com

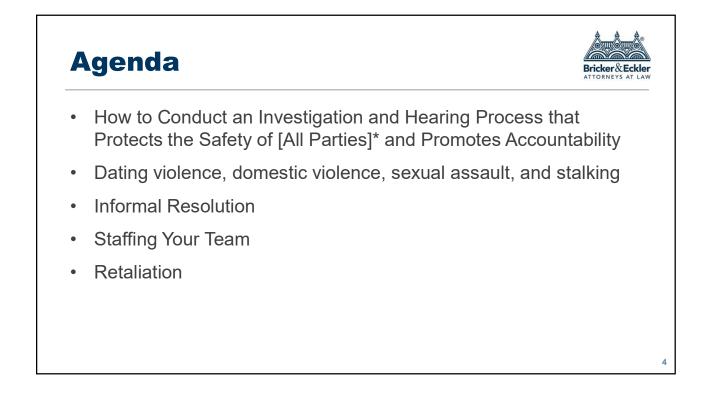


Rob Kent rkent@bricker.com

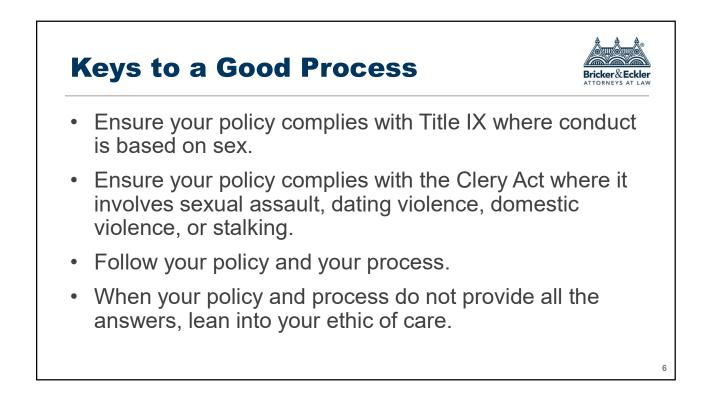


Bricker&Eckler

Josh Nolan jnolan@bricker.com







### <section-header><section-header><list-item><list-item><list-item><list-item><list-item><list-item>

### **Clery Cases: Procedural Requirements**

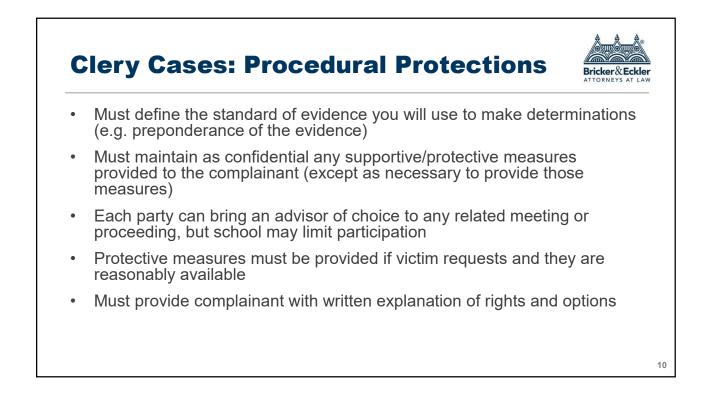


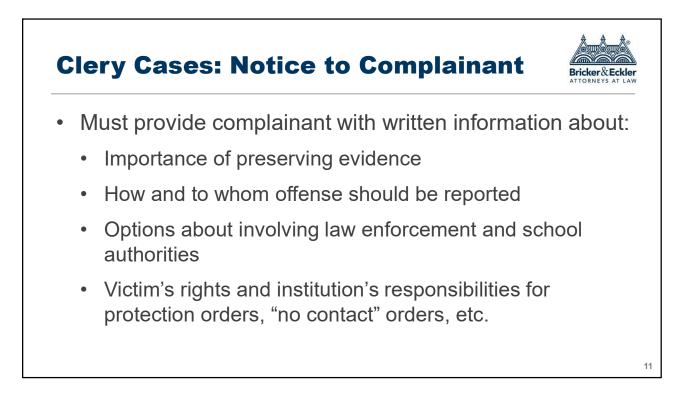
- Note: The regulations often refer to things you must do for a "victim." We have changed that to "complainant" in this section.
- We suggest you do these things for both parties, where appropriate.
  - Example: Provide both parties with information about available counseling, but only the complainant needs information about how to report to law enforcement (unless the respondent is also a complainant, of course)

### **Clery Cases: Procedural Requirements (2)**



- These slides hit the main highlights, but you will want to review 34 C.F.R. 668.46 in detail if you are reviewing your policies and handbook language to determine compliance.
- These only apply to cases involving sexual assault, dating violence, domestic violence, or stalking



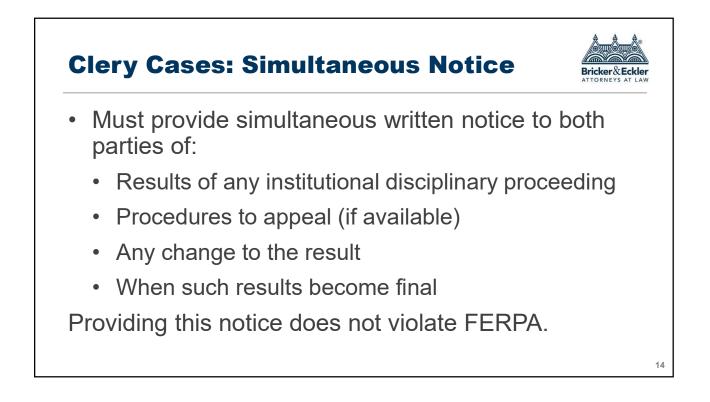


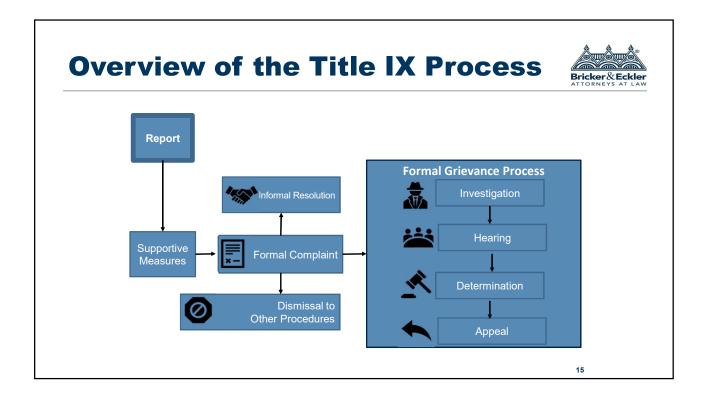
### Clery Cases: Notice to Complainant (2)


- Must provide complainant with written information about:
  - Existing counseling, health, mental health, victim advocacy, legal assistance, visa and immigration assistance, student financial aid, and other services available for victims, both within the institution and the community
  - Options for, available assistance in, and how to request changes to academic, living, transportation, and working situations or protective measures

12

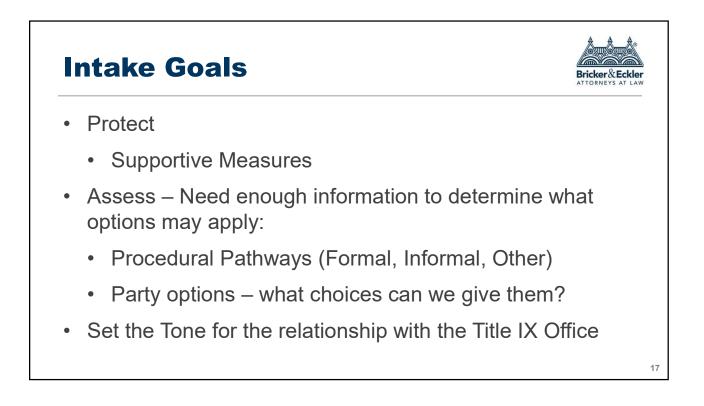
# <section-header><section-header><section-header><list-item><list-item><list-item><list-item><list-item><list-item>

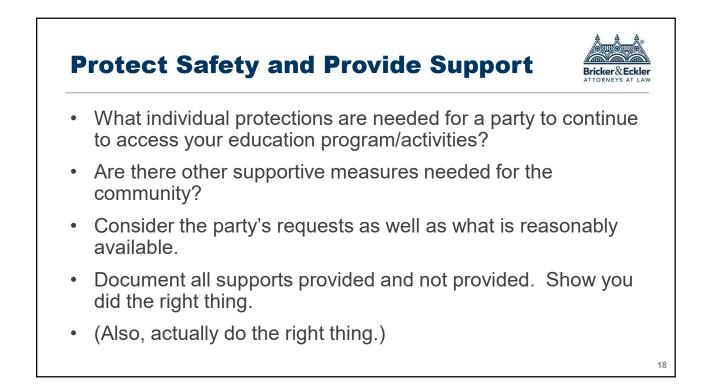






### **Intake and Initial Steps**

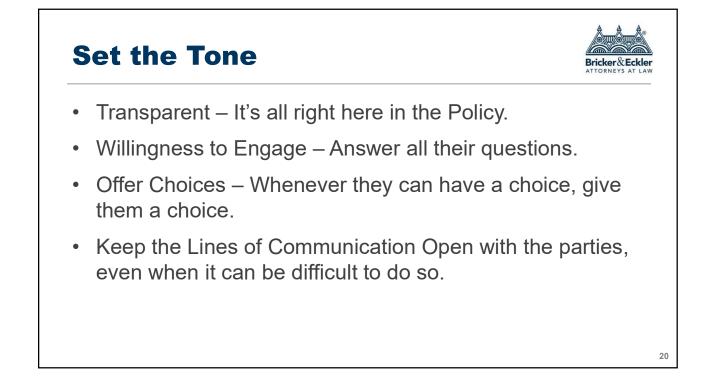




### What Happened?

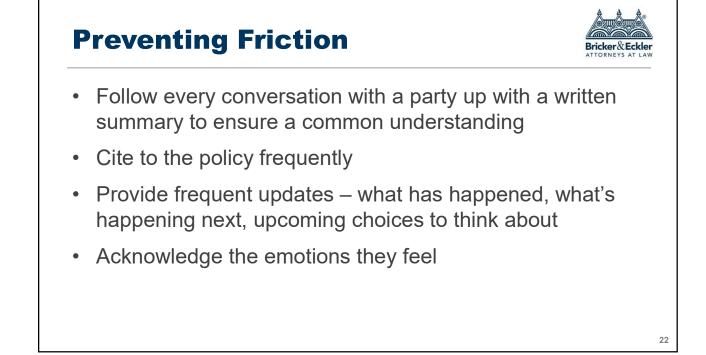


- You don't need the full story at intake, but you need enough information to be able to assess the situation and determine appropriate options.
- If the Complainant isn't ready to tell their story, provide options and information on when each might apply.
- What happens if you have a Complainant that has trouble organizing their thoughts?

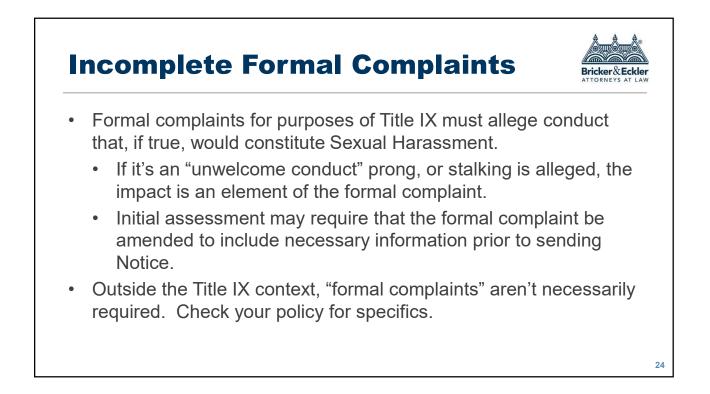


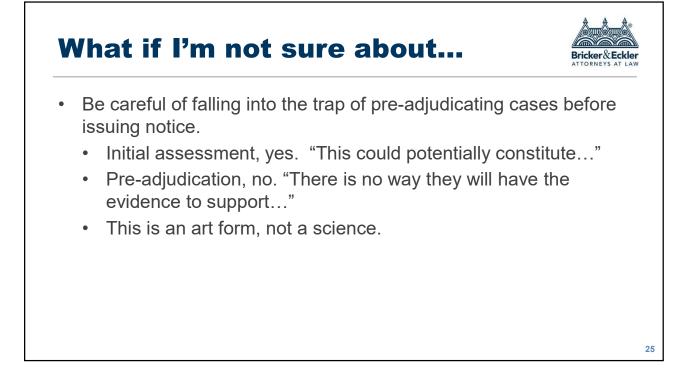
### When Things Go Off the Rails A party complains the process is taking too long A complainant is upset that the respondent hasn't been subject to emergency removal A party feels like the other party is intentionally playing

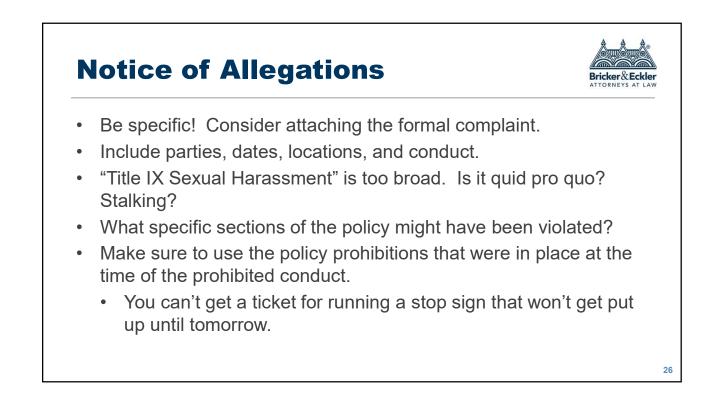
- A party feels like the other party is intentionally playing games, and the Title IX office is "letting them"
- One party goes to the media
- The community takes sides




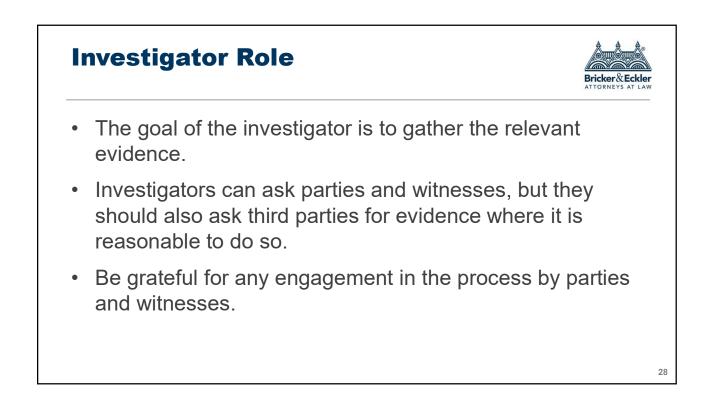
### <section-header><section-header><list-item><list-item><list-item><list-item><list-item>







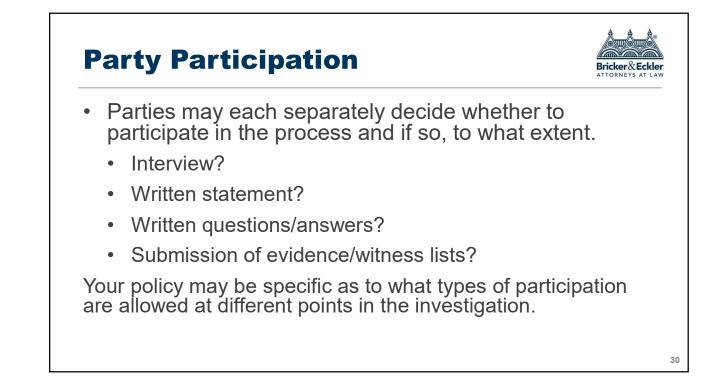


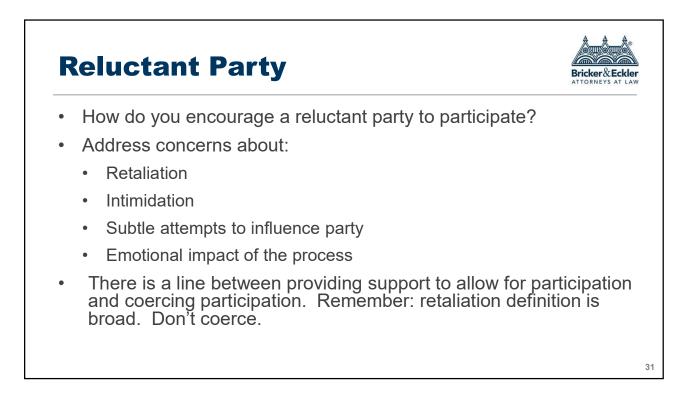


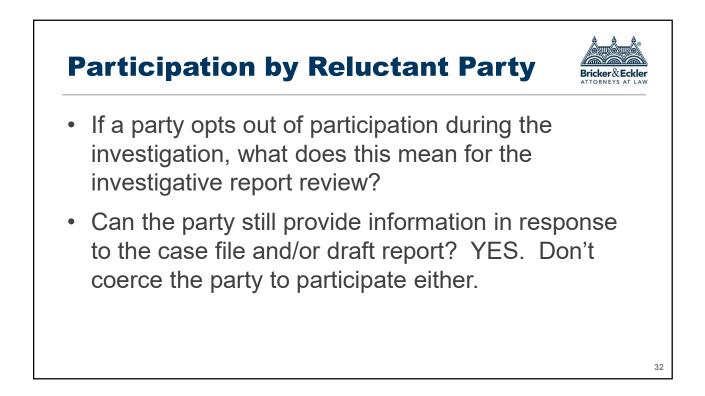
### **Investigation Duties**



- Investigators:
  - Conduct interviews of all available, relevant witnesses who are willing to participate
  - Gather relevant evidence
  - · Provide regular status updates to the parties
  - Prepare a comprehensive investigation report fairly summarizing the investigation, all witness interviews, and addressing all relevant evidence (attached)
  - Provide draft report and evidence file to parties and advisors for review and response within 10 business days





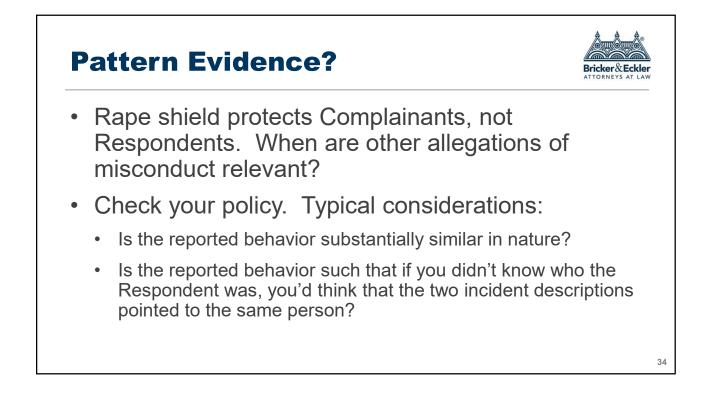


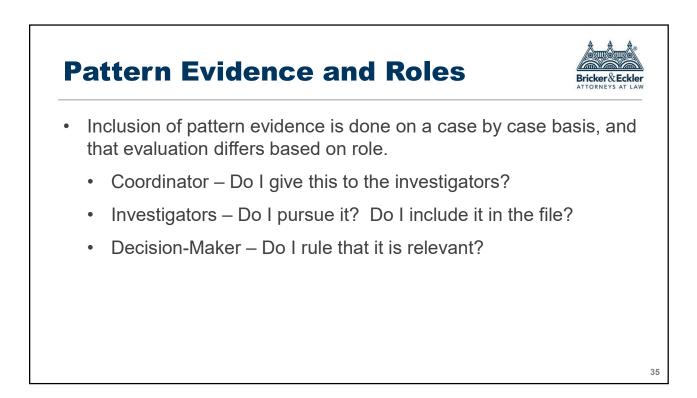
### **Relevancy: Investigation Stage**

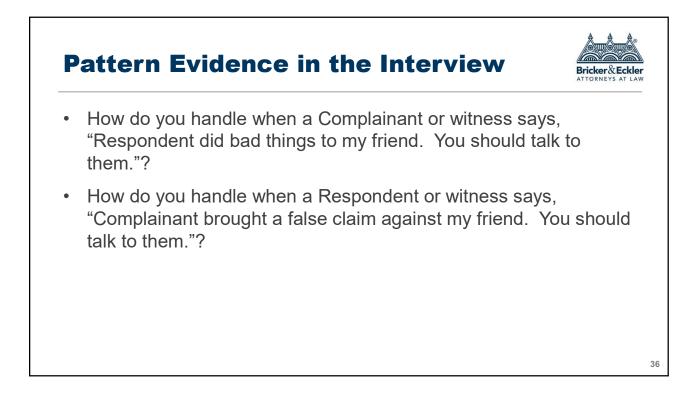


33

- Investigators pursue relevant evidence. If it isn't relevant, you don't need to pursue it.
- If you're handed irrelevant evidence, put it in the file.
- The only evidence that you are prohibited from including are the specific categories listed in the regulations and your policy (rape shield, privilege, medical records).







### What Do You Do If...?



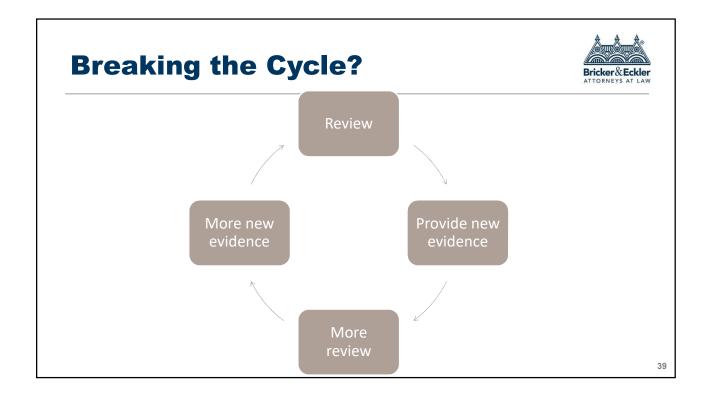
37

38

- The Complainant wants to bring up their *own* sexual predisposition or prior sexual history to support their argument that they never would have consented (e.g. "I'm gay," "I'm religious", "I'm a virgin")
- Respondent wants to argue that Complainant has brought nearly identical sexual harassment claims against other individuals at previous institutions

### **Finalizing Report**

- 10 day review and response to evidence
- Investigators:
  - Conduct any follow-up deemed necessary
  - Incorporate responses and additional evidence into report
  - Finalize report
- Parties/advisors have 10 days to provide a written response to the report





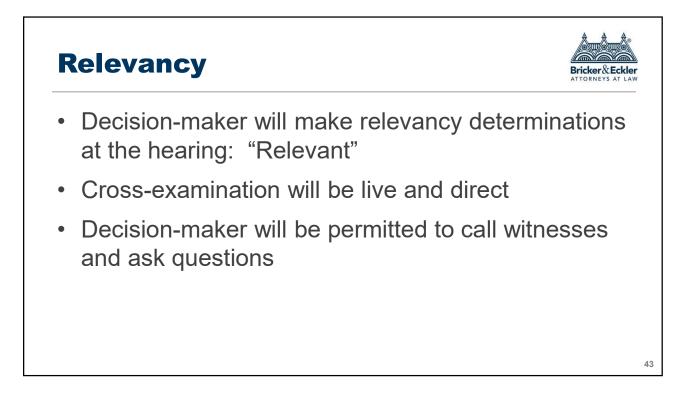
### Hearing

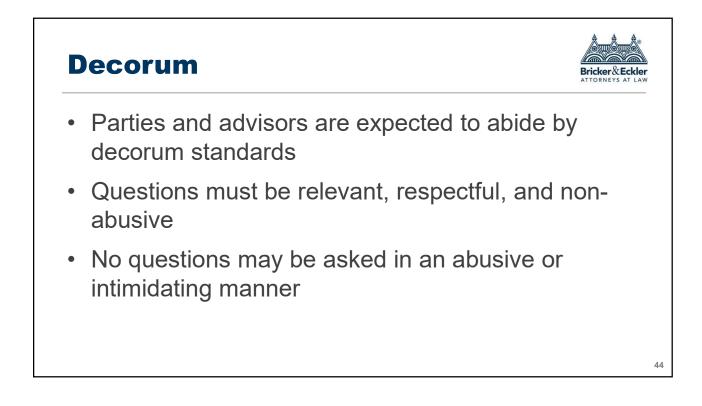


41

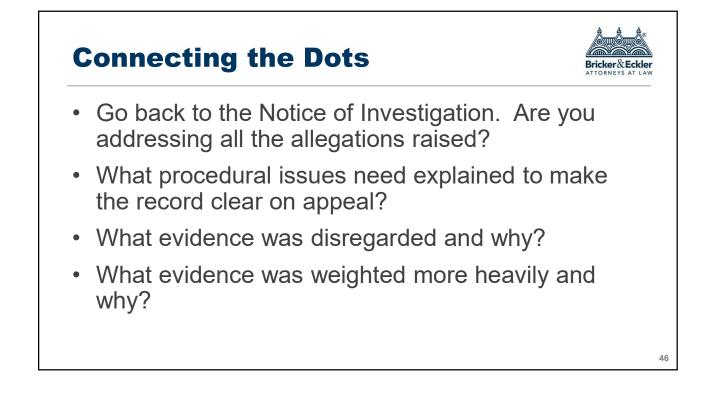
- Pre-hearing conferences are recommended for purposes of efficiency and to help the parties and advisors know what to expect.
- They are typically (but not always) held separately with each party/advisor to review procedures, determine witnesses, and address any evidentiary issues
- Hearing officer versus Panel?
- In making the decision, the decision-maker can generally use:
  - Hearing testimony
  - Investigative report/attachments
  - Other new, relevant evidence if permitted at the hearing

<section-header><section-header><section-header><list-item><list-item><list-item><list-item><list-item><list-item>

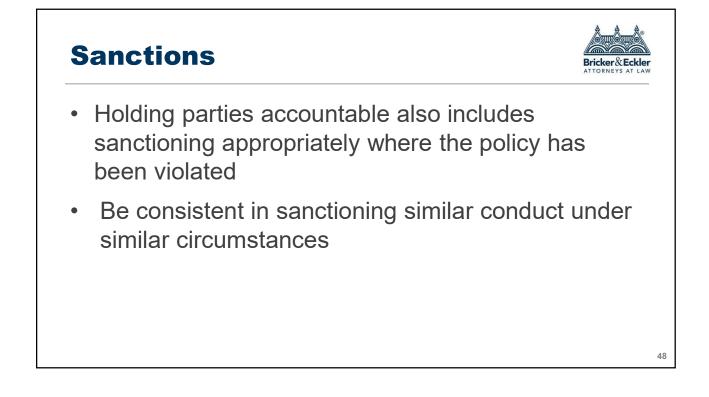




# <section-header><section-header><section-header><list-item><list-item><list-item><list-item><list-item><list-item><list-item><list-item><list-item><list-item>



### <section-header><section-header><list-item><list-item><list-item><list-item><list-item>



### **Sample Sanctioning Factors**

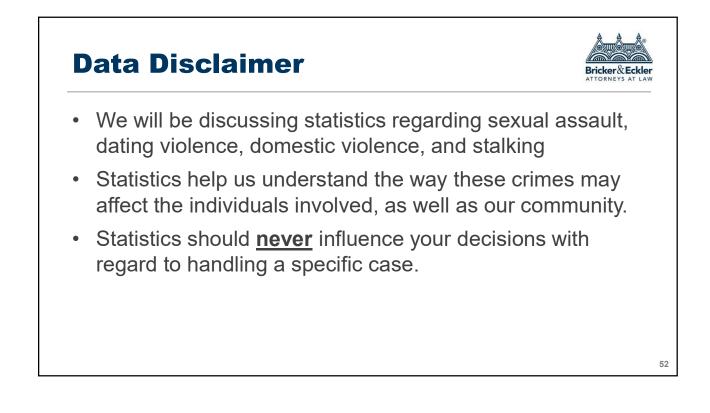


49

- Prior discipline for similar conduct by others (remember to look outside Title IX conduct)
- Respondent's disciplinary history
- · Harm to or impact on the complainant/community
- Severity of the behavior (e.g. injury, weapon)
- Acceptance of responsibility
- Mitigating/aggravating circumstances
- Ability of the Respondent to conform behavior to expectations going forward
- Deterring future behavior
- Remedy to the Complainant?

<section-header><section-header><section-header><list-item><list-item><list-item><list-item><list-item>





## <text><text><text><text><text><text>

### **Definitions (1 of 3)**

**Rape** – The carnal knowledge\* of a person, without the consent of the victim, including instances where the victim is unable to give consent because of his/her age or because of his/her temporary or permanent mental or physical incapacity.

**Sodomy** – Oral or anal sexual intercourse with another person, without the consent of the victim, including instances where the victim is unable to give consent because of his/her age or because of his/her temporary or permanent mental or physical incapacity.



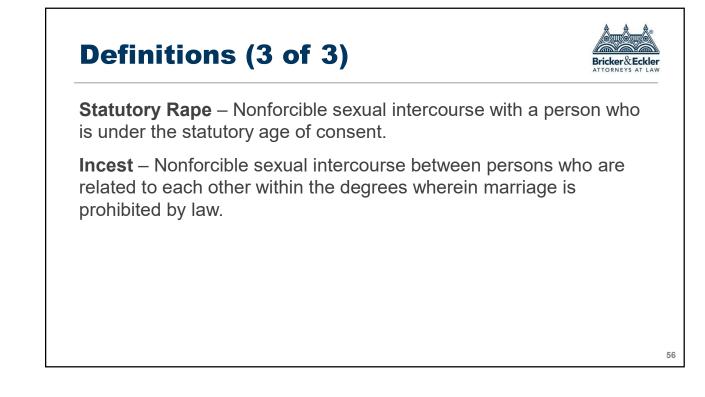
54

### **Definitions (2 of 3)**



**Sexual Assault With An Object** – To use an object or instrument\* to unlawfully penetrate, however slightly, the genital or anal opening of the body of another person, without the consent of the victim, including instances where the victim is unable to give consent because of his/her age or because of his/her temporary or permanent mental or physical incapacity.

**Fondling** – The touching of the private body parts of another person for the **purpose of sexual gratification**, without the consent of the victim, including instances where the victim is unable to give consent because of his/her age or because of his/her temporary or permanent mental or physical incapacity.

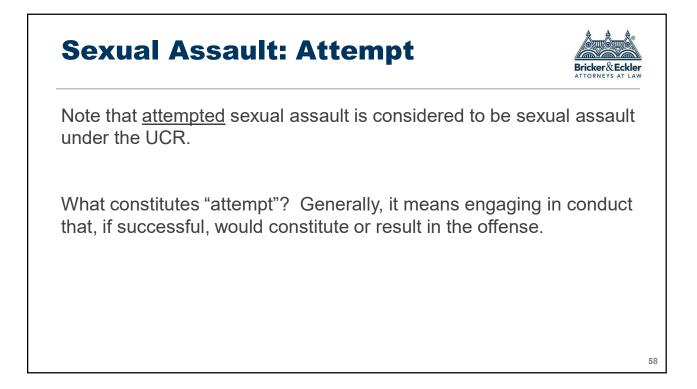


### **Sexual Assault: Hypos**



57

- Using your policy, do the following count as sexual assault, if there is no consent?
  - Kissing
  - French kissing
  - Grinding on a dance floor
  - Slap a football player on the butt on the way out to the football field
  - Slapping a fellow partygoer on the butt on the way onto the dance floor
  - Mouth-to-vagina oral sex



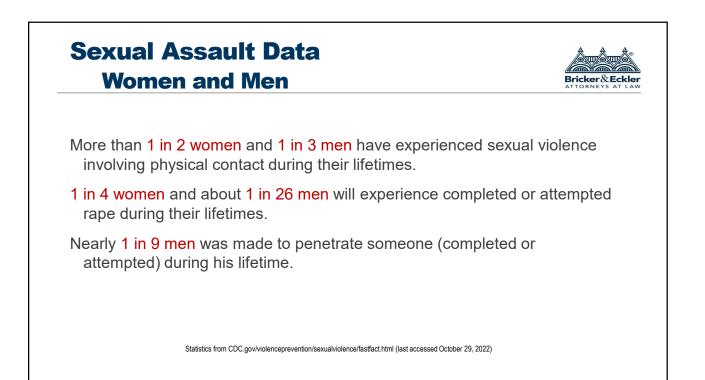
### **Sexual Assault: Attempt Hypos**

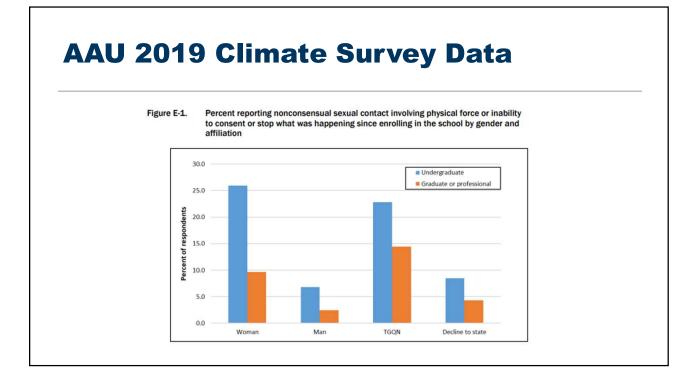


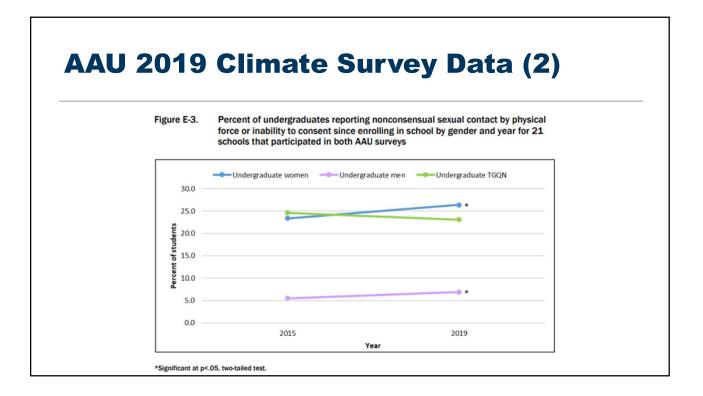
59

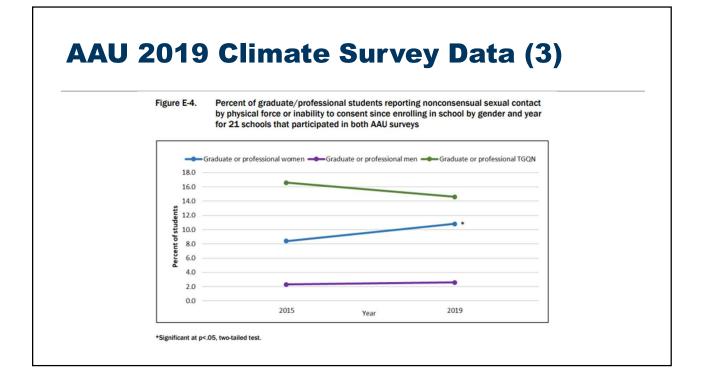
Which of the following do we believe constitute attempted rape?

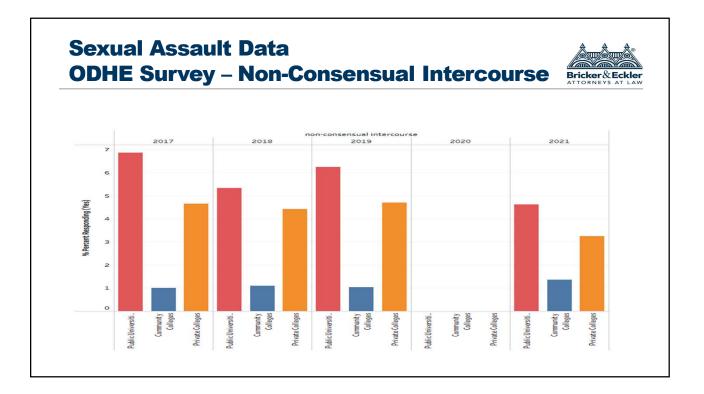
- Respondent stranger pulls Complainant into the bushes, begins to undress Complainant, and then is disrupted by passersby and runs away.
- Respondent attempts to penetrate Complainant with genitalia but does not aim correctly and misses, then is disrupted.
- Respondent attempts to fondle Complainant for sexual gratification but actually fondles Complainant's roommate, for whom Respondent has no sexual attraction.

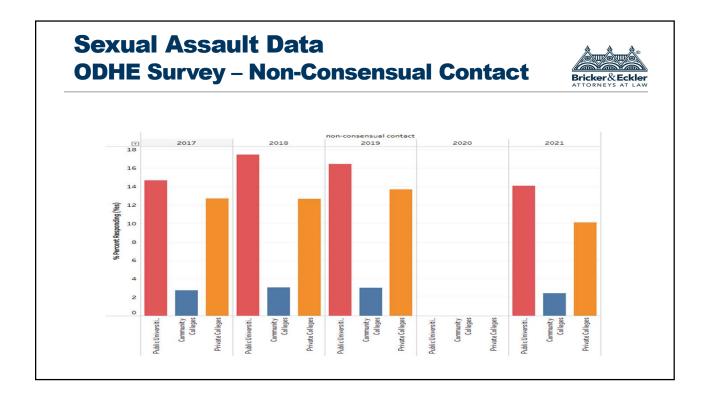


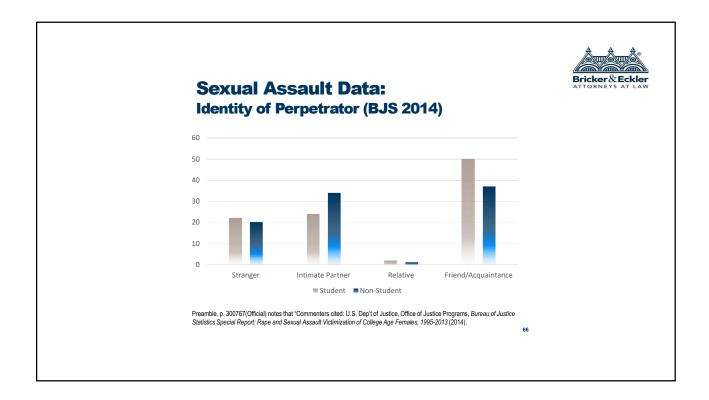












Bricker&Eckle

67

### Sexual Assault Data: Timing Prevalence Data for Postsecondary Institutions

• More than 50 percent of <u>college</u> sexual assaults occur in August, September, October, or November, and students are at an increased risk during the first few months of their first and second semesters in college.

Preamble, p. 30076 (Official) notes that "Commenters cited: Rape, Abuse & Incest National Network (RAINN), Campus Sexual Violence: Statistics, <u>https://www.rainn.org/statistics/campus-sexual-violence</u>."

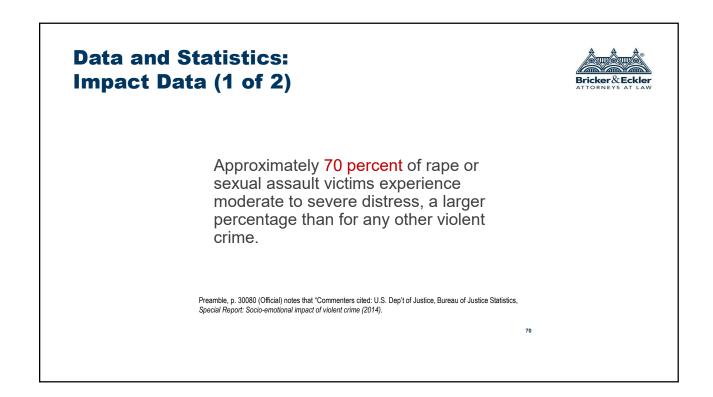


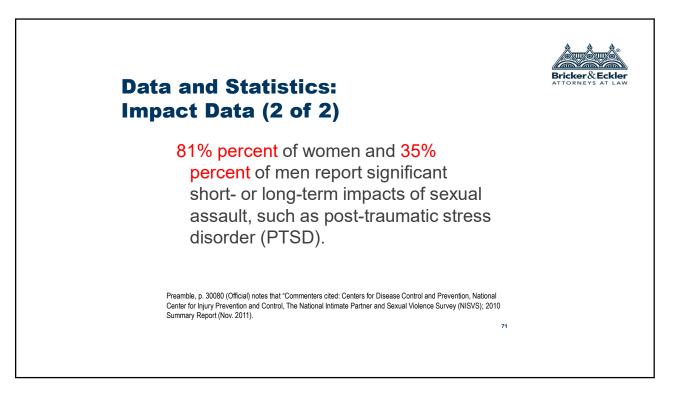
Bricker&Eckler

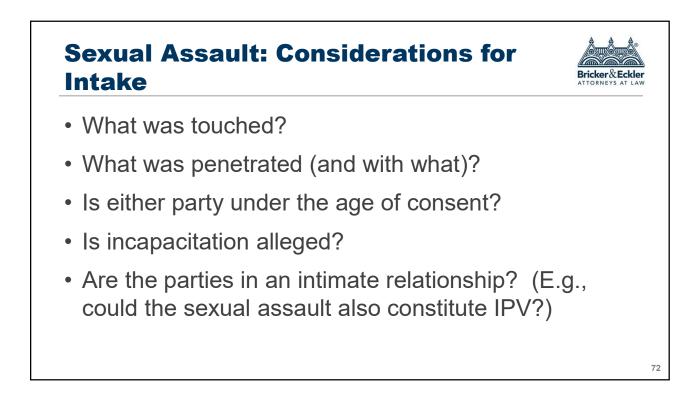


About 65 percent of surveyed rape victims reported the incident to a friend, a family member, or roommate but only ten percent reported to police or campus officials.

Preamble, p. 30082 (Official) notes that "Commenters cited: U.S. Dep't of Justice, Office of Justice Programs, Office for Victims of Crime, 2017 National Crime Victims' Rights Week Resource Guide: Crime and Victimization Fact Sheets (2017).



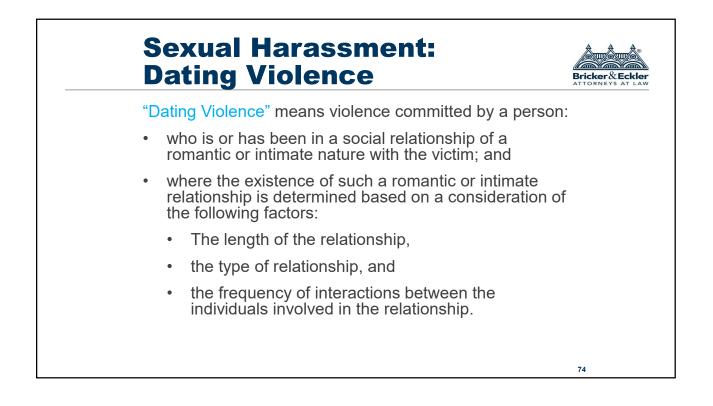


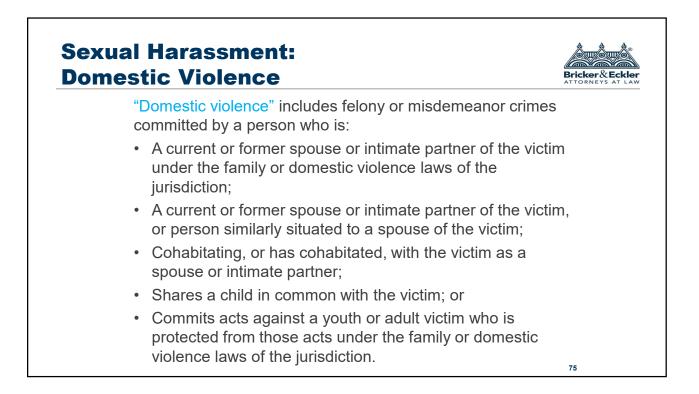


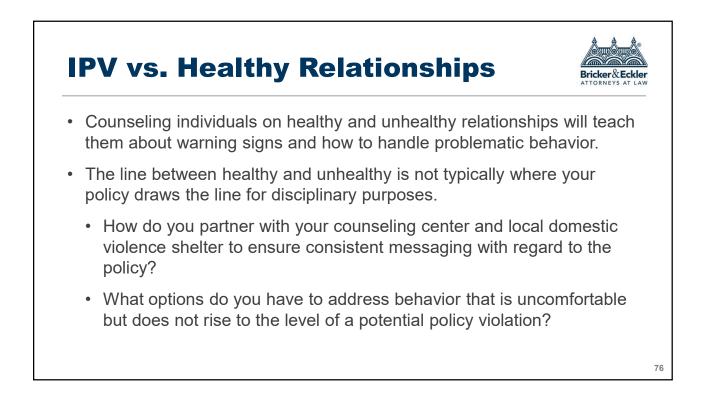
### **Sexual Assault: Investigation Concerns**

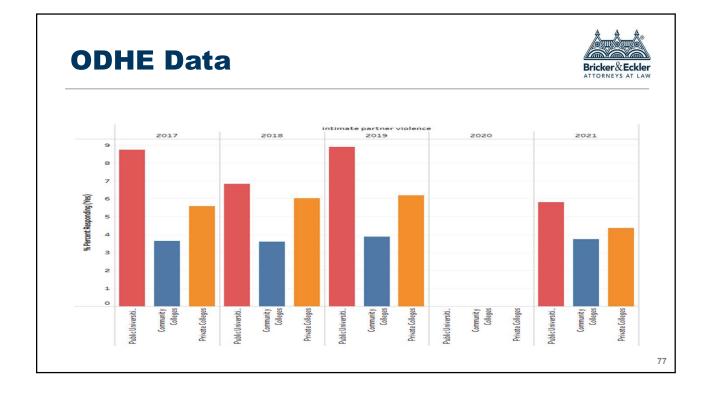


- Be cautious of questions that appear to blame the party for what happened or they will shut down and stop engaging.
- Better options:
  - Explain why you need information on alcohol/drug use, what the party was wearing, etc. before you ask the questions.
  - Explain the concept of consent to the parties so that they can understand why you need detailed information on the sexual encounter.
  - Check your tone constantly so as to encourage continued sharing of information.







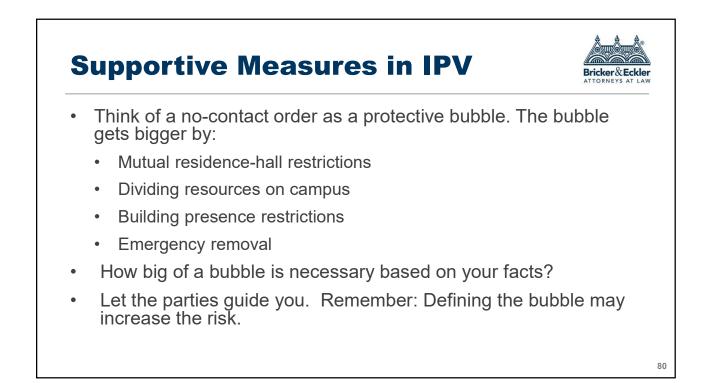


### **Common Concerns in IPV Situations**



- Supportive measures are important to ensure the parties can be separate and feel safe
- Retaliation is often a critical concern parties may still have a relationship
- Consider whether parties need contingency plans as part of their supportive measures if safety concerns arise
- Balancing third-party reports of violence and safety concerns with complainant's refusal to participate in the process
- No contact order violations as continued evidence of underlying policy violation
   allegation
- It is not uncommon for both parties to be complainants and respondents. Watch for this scenario and ensure you provide appropriate intake for both.

# **IPV: Concerns at Intake**What is the relationship between the parties? Do they agree? What is the act of violence described? Under what circumstances did the act of violence occur? If the situation involved mutual combat: Was one person the initiator and the other acting in self defense? Should an investigation be opened against the complainant as well?



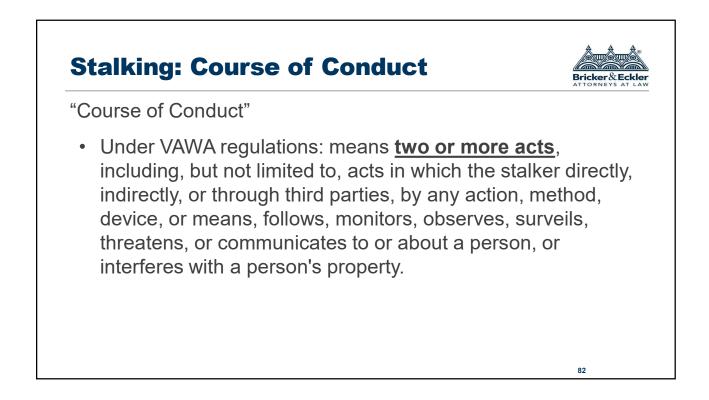
### Sexual Harassment: Stalking

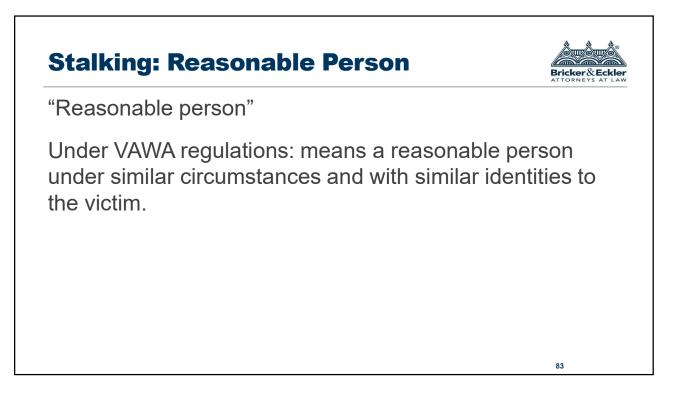


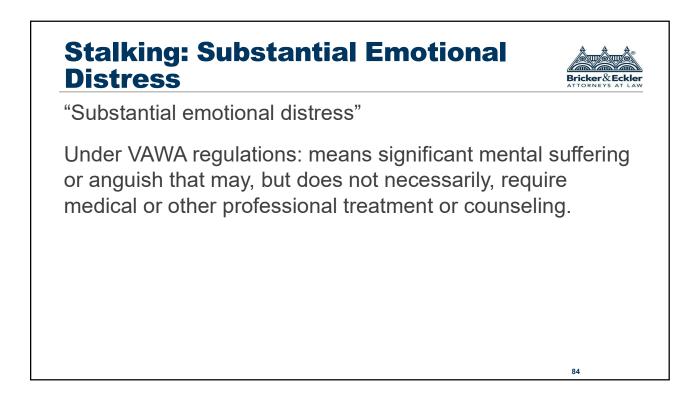
81

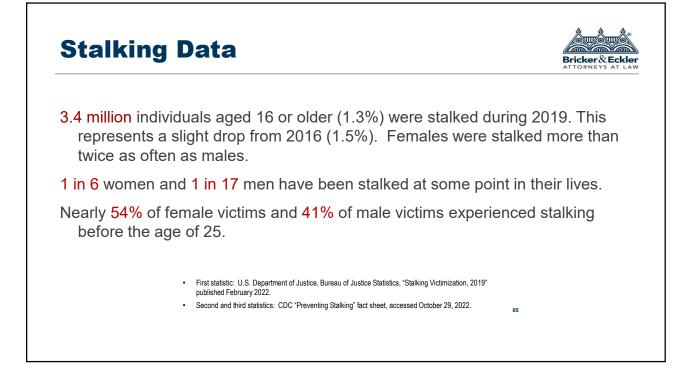
"Stalking" is engaging in a course of conduct directed at a specific person on the basis of sex that would cause a reasonable person with similar characteristics under similar circumstances to:

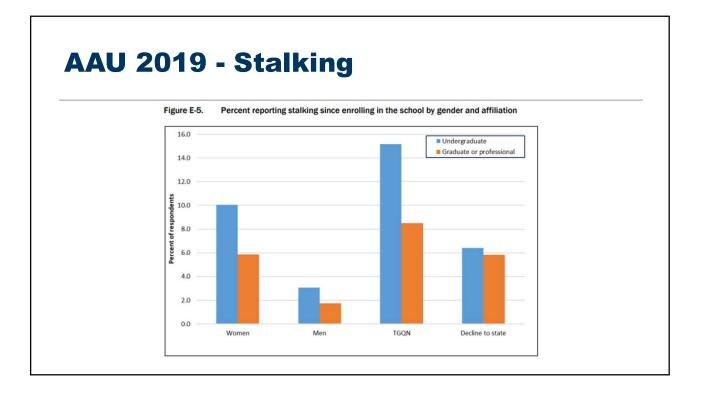
- · Fear for the person's safety or the safety of others; or
- Suffer substantial emotional distress.

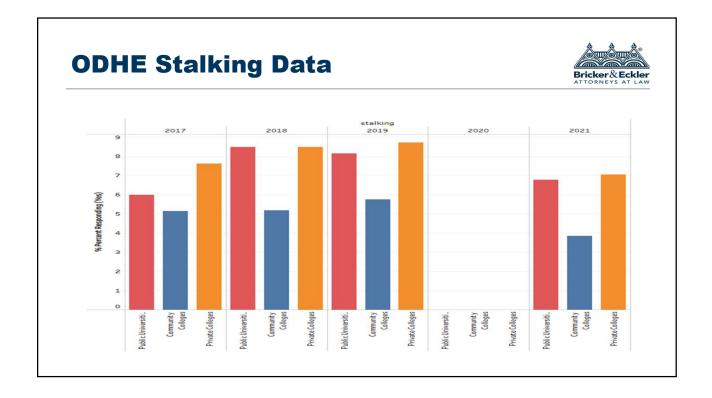


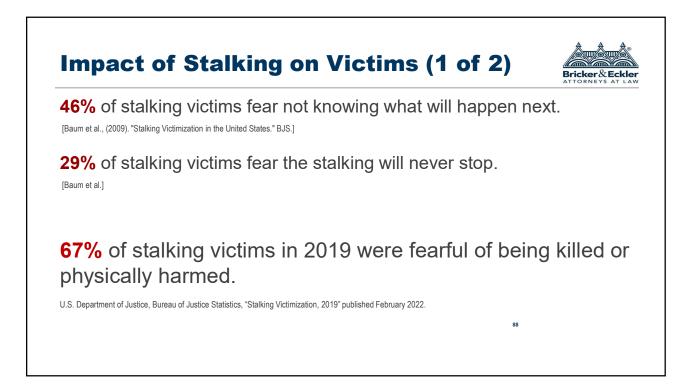


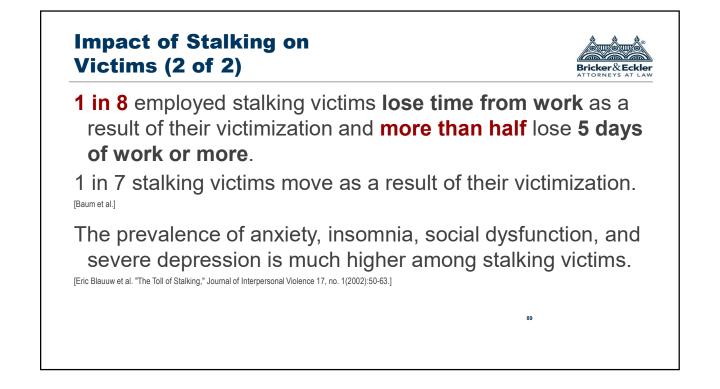


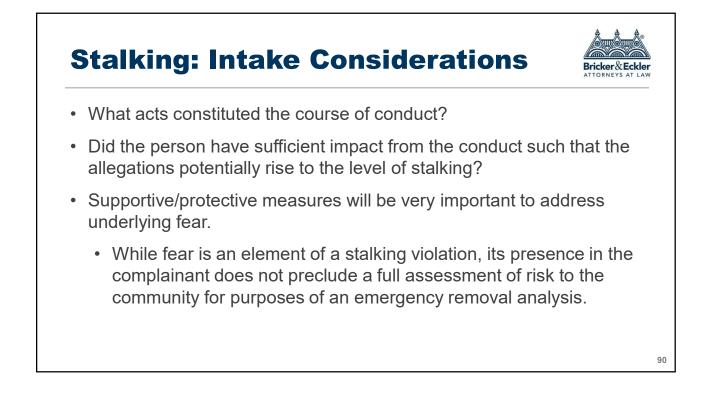












### **Stalking: Common Concerns**



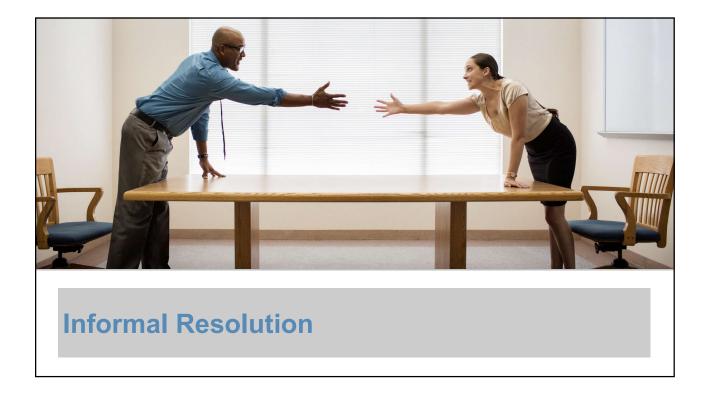
- Clearly defined no-contact orders can be helpful to keep the parties apart and help calm the situation.
- Complainants are often concerned that the respondent may not respect no-contact orders, especially if they have already asked the respondent to stand down. Think of ways to help address this concern through supportive measures.
- Stalking after a no contact order may constitute additional instances of the underlying alleged policy violation, which may mean you need to run it through your Title IX process.

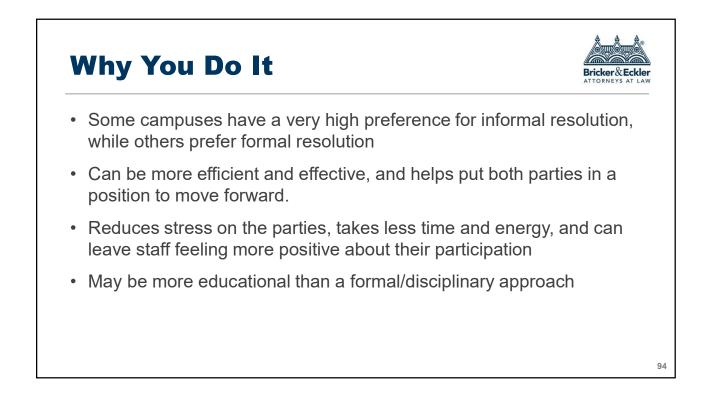
### **Stalking: Investigation Considerations**



91

- · Outline a timeline of the "course of conduct"
- · Cases are often documentation-heavy
- May have multiple contacts and multiple witnesses that must be considered

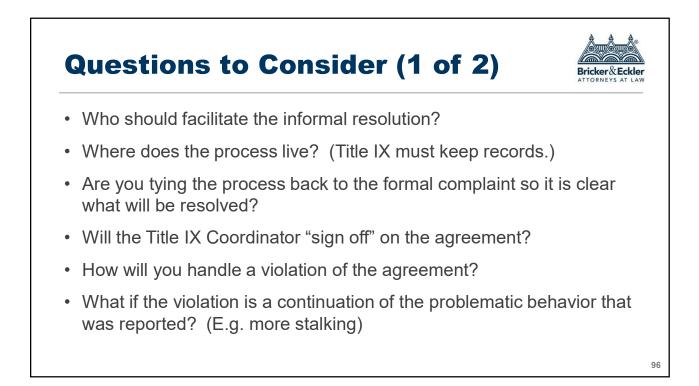




### **Approaches – Pros and Cons**



- Shuttle diplomacy
- "Mediation" may be subject to state law requirements
- Restorative Justice
- Other procedures on your campus?



### **Questions to Consider (2 of 2)**



97

- If no agreement is reached, can the parties use information exchanged during the informal process as evidence in the formal process?
- Will you make the process confidential so that parties may not share information outside the process?
- What information about the process will be communicated back to the Title IX Coordinator?
- Will your formal process pause during the informal process?

### **Brainstorming List** Bricker&Eckler Sometimes parties know their concerns Alcohol restrictions but not how to address them. Here are **Disciplinary sanctions** some categories to consider: Face-to-face discussion (be very No contact order cautious) Residence hall restrictions **Dining hall restrictions** • Class scheduling Access to athletic facilities Sharing student organizations Access to counseling services 98

### **Confidentiality Provisions**

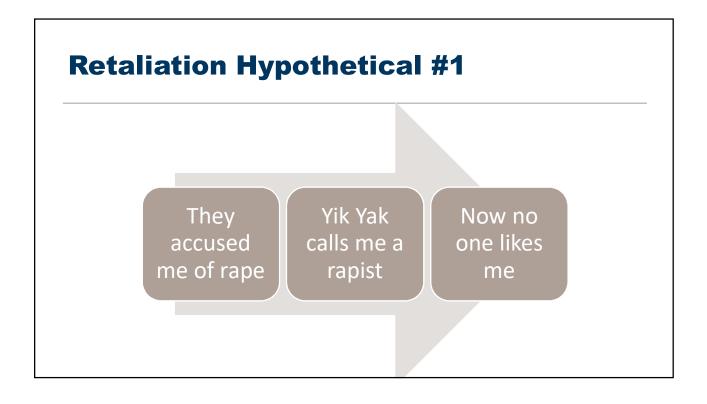


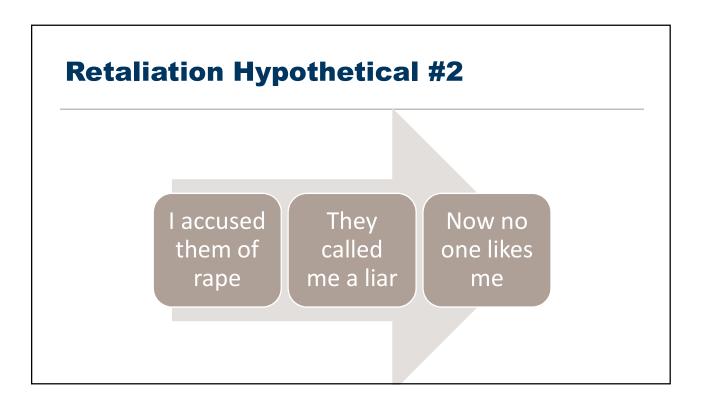
99

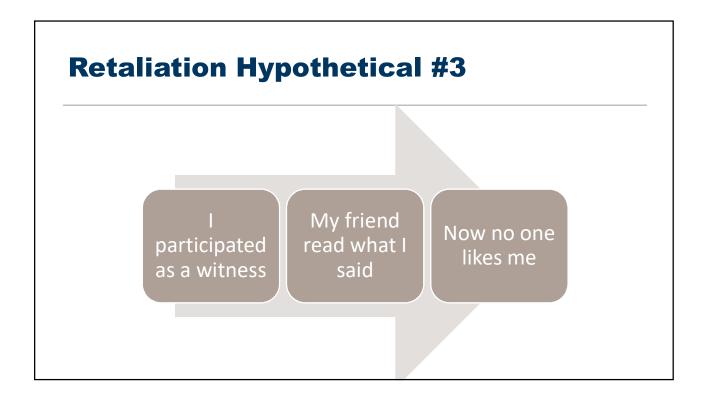
Does your institution want to enforce a confidentiality provision that prohibits the parties from talking about:

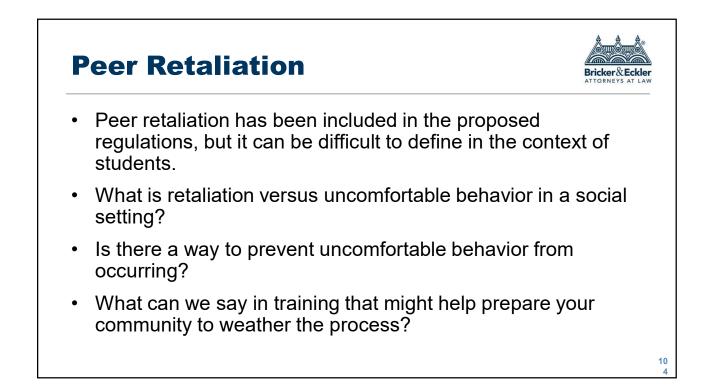
- The underlying situation;
- Each other;
- The agreement itself?

Parties sometimes request these, but they can be hard to enforce. Think carefully about these requests.

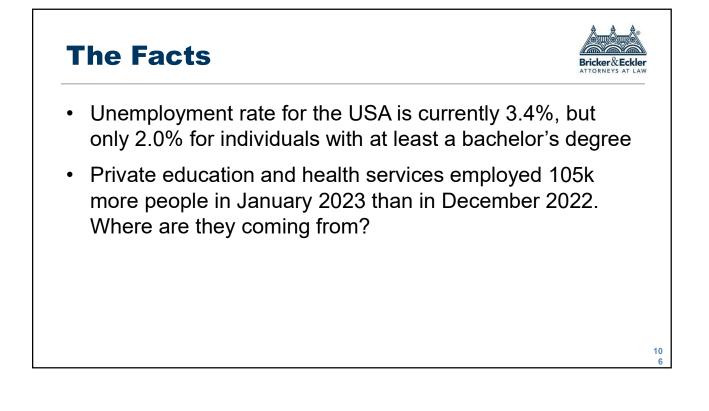


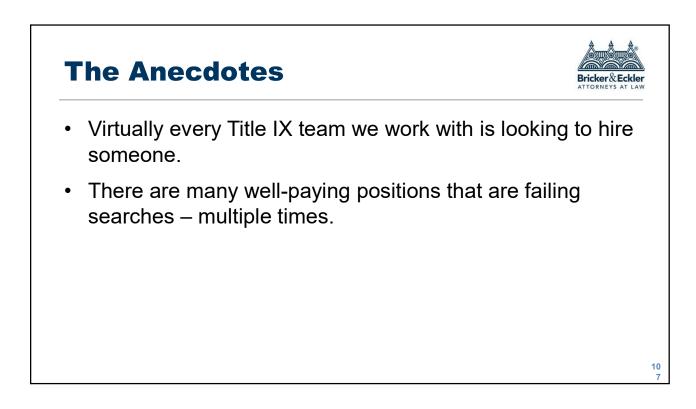


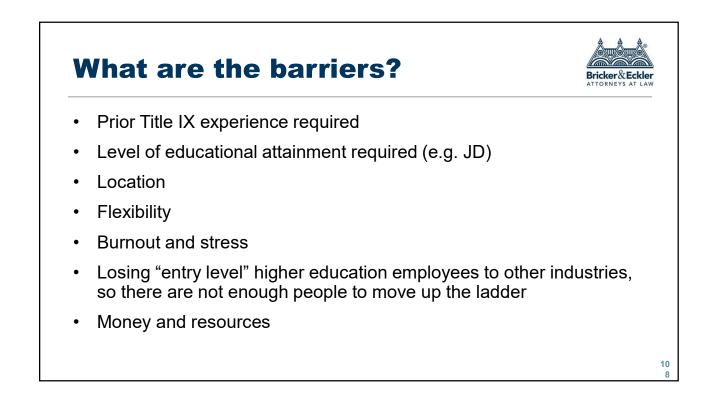




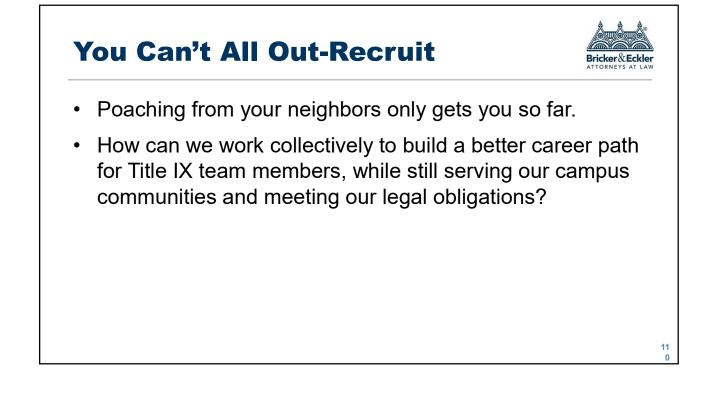




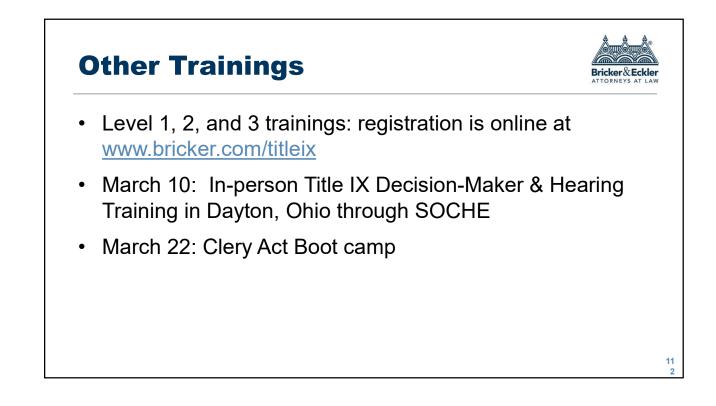




### <section-header><section-header><list-item><list-item><list-item><list-item><list-item><list-item>







# Keep in Touch! Find us on LinkedIn – Melissa Carleton, Rob Kent, and Josh Nolan Subscribe to our newsletter on the Bricker homepage by clicking "subscribe" in the upper right corner